PEE DEE REGIONAL PLAN Workforce Innovation & Opportunity Act (WIOA)

(2020-2023)

Submitted by: Joette Dukes, Pee Dee Local Area Areatha Clark, Santee-Lynches Local Area Ayla Hemeon, Waccamaw Local Area

Workforce Innovation and Opportunity Act Regional Plan July 1, 2020 – June 30, 2023

Planning Region Name: Pee Dee Region

Local Areas within the Planning Region: Pee Dee, Santee-Lynches, Waccamaw

Local Area Administrators and Contact Information:

Pee Dee

Joette R. Dukes, CGFO Workforce Development Director Pee Dee Regional Council of Governments P.O. Box 5719 Florence, SC 29502

Phone: (843)669-3138, TTY: 711

Fax: (843)679-3743

E-mail: j-dukes@peedeecog.org

Santee-Lynches

Areatha Clark
Deputy Executive Director and Chief of Workforce Development
Santee-Lynches Regional Council of Governments
31 East Calhoun Street
Sumter, SC 29150
(803) 774-1405, TTY: 711
(803) 774-1030 FAX
aclark@slcog.org

Waccamaw

Ayla Hemeon
Workforce Development Director
Waccamaw Regional Council of Governments
1230 Highmarket Street
Georgetown, SC 29440
Direct: 843-436-6137 TTY: 711

Fax: 843-527-2302 ahemeon@wrcog.org

Attachment A: Regional Plan Requirements

The regional plan serves as an action plan to develop, align, and integrate service delivery strategies and resources among multiple local areas within a region. Local boards and chief elected officials in each planning region are required to engage in a regional planning process that results in the preparation and submission of a single regional plan. Regional plans must incorporate the local plans for each local area within the planning region. The following guiding principles should be considered priorities and included in responses throughout the document:

- Partnership and collaboration
- Increased access to resources and services through the use of technology
- The impact of COVID-19 on the state's workforce and strategies to facilitate rapid reemployment

The regional plan must include:

1. A description of how each local area within the region was afforded the opportunity to participate in the regional planning process, along with a description of the planning process undertaken to produce the regional plan. The description must include how the chief elected officials and local boards were involved in the development of the plan.

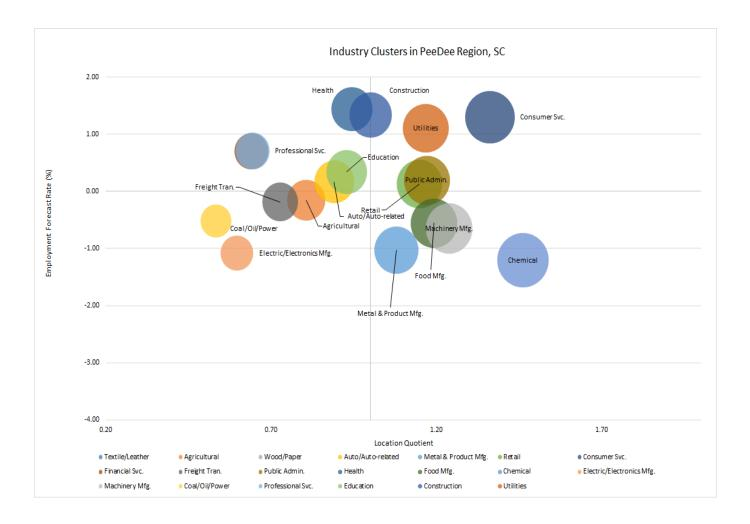
SC Department of Employment and Workforce, on behalf of the State Workforce Development Board, procured the services of a facilitator (Maher & Maher) for the purpose of leading a process that would result in a Statewide Plan to create a workforce pipeline to make South Carolina more competitive in today's global market. The intent was to lead each of four identified Regions through a process that will plan for, build, begin to implement, and provide for sustaining a talent development system built on defining the talent pipeline at the regional level. Regional planning began with the regional sector strategies process, in which each local workforce area was involved. A team was created that consisted of various partner staff (i.e. WIOA, Adult Education, Technical Colleges, Economic Development, Vocational Rehabilitation, etc.) from each local workforce area. This was the catalyst for starting the entire regional planning process.

Conference calls and Zoom meetings were held for the planning process. Information to be included in the regional plan was also shared with individual local boards to gather their input and support. In an effort to validate the data labor market information provided as part of the planning process and to identify in-demand occupations within industries with more specificity, various local board members, who represented sectors being targeted for this region, economic development and education and training institutions, were asked to provide first-hand knowledge of the needs and demands of the targeted industries. Input from chief elected officials (CEOs) was also obtained.

2. An analysis of regional labor market data and economic conditions, to include existing and emerging in-demand industry sectors and occupations, and the employment needs of employers in those existing and emerging in-demand industry sectors and occupations. The analysis shall include:

Data reports and additional data and information solicited from various sources were analyzed to determine in-demand industry sectors and occupations. Explored were current sector priorities and Health Care was selected as the priority sector to continue planning efforts to create the pipeline

needed to meet the employment needs of employers within the region. The data chart below supports Health Care as being the most in-demand, fastest growing sector for the region:



Industry Snapshot

The largest sector in the Pee Dee - Complete Region (WIOA) is Accommodation and Food Services, employing 55,895 workers. The next-largest sectors in the region are Retail Trade (54,281 workers) and Health Care and Social Assistance (53,023). An analysis of industry comparisons and clusters clearly support the healthcare sector as an existing as well as emerging in-demand industry sector. This analysis included an analysis of the Pee Dee Region data report, which documented significant job growth and occupations that would be attainable by the targeted populations of agencies and needs of employers in the region. There is a prevalence of healthcare as a demand industry in all parts of the region. Healthcare is the only industry with growth in all three local workforce areas. The other industries are more prevalent in some areas than others and are very concentrated in singular parts of the region, e.g. Hospitality. Initial validation can be provided by healthcare representation on Local Boards, along with Technical colleges' validation of the demand for healthcare training in the region, and all three local workforce areas' validation of healthcare growth and demand across the region.

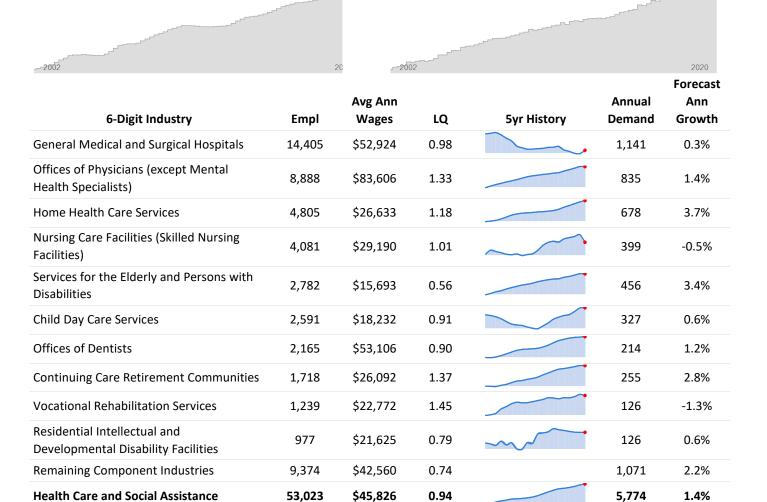
			Po	ee Dee, 202	0Q1 ¹						
			Current		5-Year H	istory		1-	Year Forecast		
		Avg Ann				Total			Empl	Empl Ann %	
NAICS	Industry	Empl	Wages	LQ	Empl Change	Ann %	Demand	Exits	Transfers	Growth	Growth
72	Accommodation and Food Services	55,895	\$18,923	1.59	6,600	2.5%	9,855	4,015	5,058	783	1.4%
44	Retail Trade	54,281	\$26,544	1.36	2,779	1.1%	7,336	3,205	4,046	85	0.2%
62	Health Care and Social Assistance	53,023	\$45,826	0.94	5,373	2.2%	5,774	2,465	2,549	760	1.4%
31	Manufacturing	39,315	\$54,909	1.23	1,365	0.7%	3,670	1,504	2,575	-410	-1.0%
61	Educational Services	29,063	\$40,185	0.92	641	0.4%	2,795	1,294	1,396	105	0.4%
	Administrative and Support and Waste										
56	Management and Remediation Services	23,133	\$29,754	0.93	3,307	3.1%	2,846	1,131	1,541	174	0.8%
23	Construction	22,170	\$43,602	0.99	4,261	4.4%	2,490	783	1,400	307	1.4%
92	Public Administration	21,399	\$41,570	1.17	1,207	1.2%	2,003	832	1,130	41	0.2%
81	Other Services (except Public Administration)	17,637	\$23,382	1.02	-1	0.0%	2,065	917	1,094	55	0.3%
48	Transportation and Warehousing	13,550	\$42,774	0.76	2,803	4.7%	1,498	613	830	54	0.4%
54	Professional, Scientific, and Technical Services	11,228	\$53,439	0.43	155	0.3%	1,073	358	604	111	1.0%
52	Finance and Insurance	9,879	\$53,062	0.64	1,023	2.2%	994	350	574	70	0.7%
71	Arts, Entertainment, and Recreation	9,071	\$20,591	1.16	792	1.8%	1,401	573	707	122	1.3%
42	Wholesale Trade	8,254	\$53,704	0.56	0	0.0%	861	326	540	-5	-0.1%
53	Real Estate and Rental and Leasing	7,545	\$37,503	1.11	-147	-0.4%	857	349	417	92	1.2%
11	Agriculture, Forestry, Fishing and Hunting	5,210	\$35,101	1.02	-371	-1.4%	539	240	323	-24	-0.5%
51	Information	3,564	\$51,084	0.47	-214	-1.2%	332	124	219	-11	-0.3%
55	Management of Companies and Enterprises	2,513	\$77,214	0.43	396	3.5%	237	84	143	10	0.4%
22	Utilities	2,215	\$87,071	1.11	-60	-0.5%	197	72	127	-2	-0.1%
21	Mining, Quarrying, and Oil and Gas Extraction	260	\$55,138	0.16	-46	-3.2%	28	9	18	1	0.5%
	Total - All Industries	389,204	\$37,632	1.00	29,861	1.6%	44,900	18,163	24,316	2,421	0.6%
Source: Job	sEQ®										
Data as of 2	2020Q1										

WAGES

Industry Snapshot (Pee Dee Region)

EMPLOYMENT

Source: JobsEQ



Industry Snapshot (South Carolina)

EMPLOYMENT



WAGES



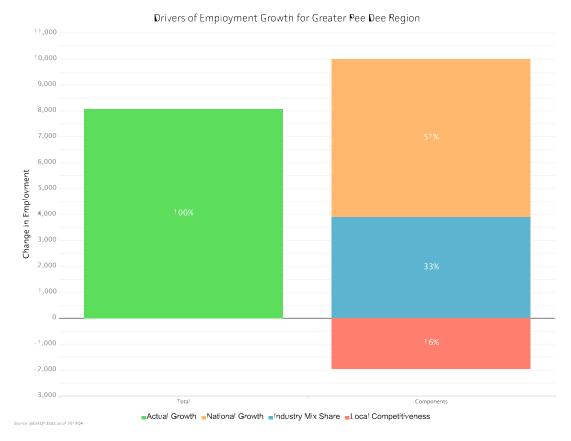
6-Digit Industry	Empl	Avg Ann Wages	LQ	5yr History	Annual Demand	Forecast Ann Growth
General Medical and Surgical Hospitals	83,845	\$59,887	0.96		7,031	0.7%
Offices of Physicians (except Mental Health Specialists)	46,128	\$91,094	1.16		4,481	1.7%
Nursing Care Facilities (Skilled Nursing Facilities)	20,498	\$34,496	0.86		2,128	0.1%
Home Health Care Services	19,541	\$31,386	0.81		2,825	4.0%
Services for the Elderly and Persons with Disabilities	15,274	\$16,260	0.52		2,554	3.8%
Offices of Dentists	14,150	\$54,346	0.99		1,452	1.5%
Child Day Care Services	13,352	\$20,098	0.79		1,759	1.2%
Continuing Care Retirement Communities	9,265	\$27,914	1.25		1,408	3.1%
Assisted Living Facilities for the Elderly	5,712	\$24,408	0.84		865	3.0%
Residential Intellectual and Developmental Disability Facilities	5,164	\$26,364	0.71		699	1.2%
Remaining Component Industries	57,275	\$43,958	0.78		6,590	2.4%
Health Care and Social Assistance	290,203	\$50,945	0.87		32,641	1.8%

Source: JobsEQ

Based on the analysis of all data, healthcare is expected to grow across all areas in this region.

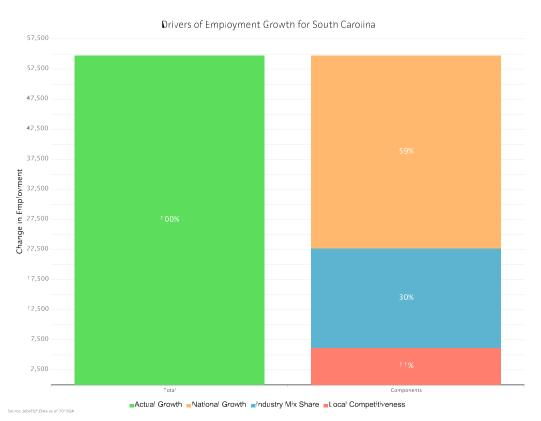
Drivers of Employment Growth (Pee Dee Region)

Over the ten years ending 2019, employment in Health Care and Social Assistance for the Greater Pee Dee Region added 8,066 jobs. After adjusting for national growth during this period and industry mix share, the part of this employment change due to local competitiveness was a loss of 1,941 jobs—meaning this industry was less competitive than its national counterpart during this period.



Drivers of Employment Growth (South Carolina)

Over the ten years ending 2019, employment in Health Care and Social Assistance for South Carolina added 54,730 jobs. After adjusting for national growth during this period and industry mix share, the part of this employment change due to local competitiveness was a gain of 6,143 jobs—meaning this industry was more competitive than its national counterpart during this period.



 The knowledge and skills necessary to meet the employment needs of the employers in the region, including those in in-demand industry sectors and occupations;

Data for the Pee Dee Region provided typical entry level education requirements for various healthcare occupations. For example, Registered Nurses require an Associate Degree while personal care aides require certification/licenses. Such occupations require some type of certification to meet the requirements demanded in the healthcare industry.

In general, the majority of people hired by employers in the Pee Dee Region tend to have a high school diploma or equivalent with no college studies (34.45%). However, the next group of employees being hired do have some college or an Associate Degree (29.17%). Approximately 17.59% of those being hired have less than a high school diploma or equivalent while 18.79% have a bachelor's degree or higher. The top 10 educational requirements reflected in recent job postings are reflected below. Most of the openings require at minimum, a high school diploma, which is the highest level of education possessed by the largest segment of the Pee Dee so they would meet the minimum qualifications for employment.

Openings by Education Levels

Education Levels

Minimum Education Level	Total Ads
High school diploma or equivalent	5,431
Bachelor's degree	1,288
Associate's degree	602
Master's degree	307
Doctoral or professional degree	56
Unspecified/other	11,378

Source: JobsEQ®

The top 25 certifications employers look for when hiring in our region are listed below. The number represents how many times the certification shows up in job postings.

Openings by Certifications

Certifications

Certificate Name	Total Ads
Basic Life Support (BLS)	597
Driver's License	552
Registered Nurse (RN)	514
Certification in Cardiopulmonary Resuscitation (CPR)	333
Advanced Cardiac Life Support Certification (ACLS)	288
Class A Commercial Driver's License (CDL-A)	194
Licensed Practical Nurse (LPN)	150
Certified Nursing Assistant (CNA)	143
Pediatric Advanced Life Support (PALS)	113

Certifications

Certificate Name	Total Ads	
Secret Clearance	113	
First Aid Certification	101	
Commercial Driver's License (CDL)	95	
Medical Assistant Certification (MA)	86	
The American Registry of Radiologic Technologists (ARRT) Certification	59	
National Phlebotomy Association Certified Phlebotomist	47	
Certified Public Accountant (CPA)	40	
Licensed Master Social Worker (LMSW)	38	
Emergency Medical Technician - Paramedic (EMT-P)	36	
HAZMAT	36	
Certified Clinical Medical Assistant (NHA)	34	
Cisco Certified Network Associate (CCNA)	32	
Forklift Certified	29	
Licensed Professional Counselor (LPC)	28	
Medical Technologist (MT)	25	
Certified Information Systems Security Professional (CISSP)	24	

Source: JobsEQ®

The list below also identifies the top 10 soft skills that employers are looking for in employees. The requirement for these skills is included in job ad postings. All these soft skills are being addressed through various workshops held through WIOA, SC Works, the technical colleges, the school districts, workforce collaborations and more.

Openings by Soft Skills

Soft Skills

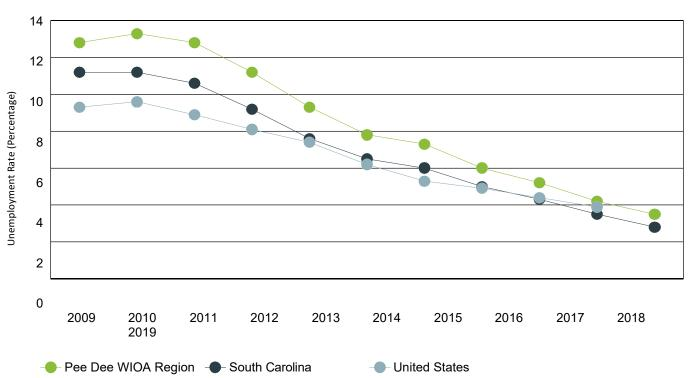
Skill Name	Total Ads
Communication (Verbal and written skills)	7,782
Customer Service	5,106
Cooperative/Team Player	3,505
Self-Motivated/Ability to Work Independently/Self Leadership	2,573
Adaptability/Flexibility/Tolerance of Change and Uncertainty	2,509
Organization	2,361
Supervision/Management	1,830
Detail Oriented/Meticulous	1,763
Enthusiastic/Energetic	1,709
Accountable/Responsible/Reliable/Dependable/Trustworthy	1,574

Source: JobsEQ®

 An analysis of the current workforce in the region, including employment and unemployment data, labor market trends, and the educational and skill levels of the workforce, including individuals with barriers to employment; and

Analysis of unemployment rates reflects that the unemployment rate in the Pee Dee Region has been higher than the State for the past 10 years (2008-2018).

Annual Unemployment Rate (Unadjusted) Trends



	Pee Dee WIOA Region			South Carolina			United States		
Year	Employment	Unemp	Rate	Employment	Unemp	Rate	Employment	Unemp	Rate
2018	410,734	18,048	4.2%	2,259,057	80,882	3.5%	155,761,000	6,314,000	3.9%
2017	402,097	21,834	5.2%	2,212,845	98,921	4.3%	153,337,000	6,982,000	4.4%
2016	397,068	25,559	6.0%	2,181,587	115,213	5.0%	151,436,000	7,751,000	4.9%
2015	390,485	30,674	7.3%	2,137,158	135,838	6.0%	148,834,000	8,296,000	5.3%
2014	382,875	32,268	7.8%	2,078,592	143,753	6.5%	146,305,000	9,617,000	6.2%
2013	375,467	38,372	9.3%	2,023,642	167,326	7.6%	143,929,000	11,460,000	7.4%
2012	369,897	46,700	11.2%	1,985,618	201,260	9.2%	142,469,000	12,506,000	8.1%
2011	365,669	53,758	12.8%	1,945,900	229,623	10.6%	139,869,000	13,747,000	8.9%
2010	363,539	55,536	13.3%	1,915,045	240,623	11.2%	139,064,000	14,825,000	9.6%
2009	370,542	54,226	12.8%	1,910,670	242,075	11.2%	139,877,000	14,265,000	9.3%
2008	386,749	33,904	8.1%	1,996,409	145,823	6.8%	145,362,000	8,924,000	5.8%

Source: S.C. Department of Employment & Workforce

The number of Area Job Openings in the region has also fluctuated over the past year but continues to be significantly less than the number of unemployed individuals in the region. Thus, the need to create additional employment opportunities within the region.

Area Job Openings

	Pee Dee WIOA Region					South Card	olina	
Period	Employed	Unemployed	Unemp. Rate	Job Openings	Employed	Unemployed	Unemp. Rate	Job Openings
Jul-20	412,761	45,203	9.9%	6,550	2,242,832	211,965	8.6%	45,266
Jun-20	411,677	44,684	9.8%	6,155	2,226,783	211,612	8.7%	37,666
May-20	386,330	59,404	13.3%	5,224	2,116,430	299,668	12.4%	38,053
Apr-20	367,085	63,610	14.8%	5,909	2,073,470	303,360	12.8%	51,518
Mar-20	420,870	16,497	3.8%	7,542	2,328,802	76,369	3.2%	57,374
Feb-20	417,557	16,845	3.9%	6,137	2,333,224	58,631	2.5%	52,662
Jan-20	414,728	16,718	3.9%	5,927	2,330,497	56,599	2.4%	52,639
Dec-19	416,354	13,159	3.1%	5,587	2,326,018	57,279	2.4%	59,953
Nov-19	417,276	11,867	2.8%	5,966	2,326,821	56,712	2.4%	55,821
Oct-19	420,430	12,411	2.9%	11,123	2,326,812	56,244	2.4%	68,386
Sep-19	420,581	10,434	2.4%	10,269	2,322,842	57,450	2.4%	66,100
Aug-19	424,516	14,639	3.3%	11,283	2,316,783	60,140	2.5%	67,729
Jul-19	428,523	15,626	3.5%	11,426	2,309,920	64,300	2.7%	68,223

Source: S.C. Department of Employment & Workforce & The Conference Board's Help Wanted OnLine® data series South Carolina Data is Seasonally Adjusted

Labor Market projections reflect an 11.19% positive change in projected employment from 2016 to 2026 across all jobs. The healthcare sector, in particular, has a projected positive percent change of 20.63% (9,594 jobs) for this time period.

Labor Market Projections

Total Employment by Industry (County/Metropolitan Statistical Area Data Unavailable)

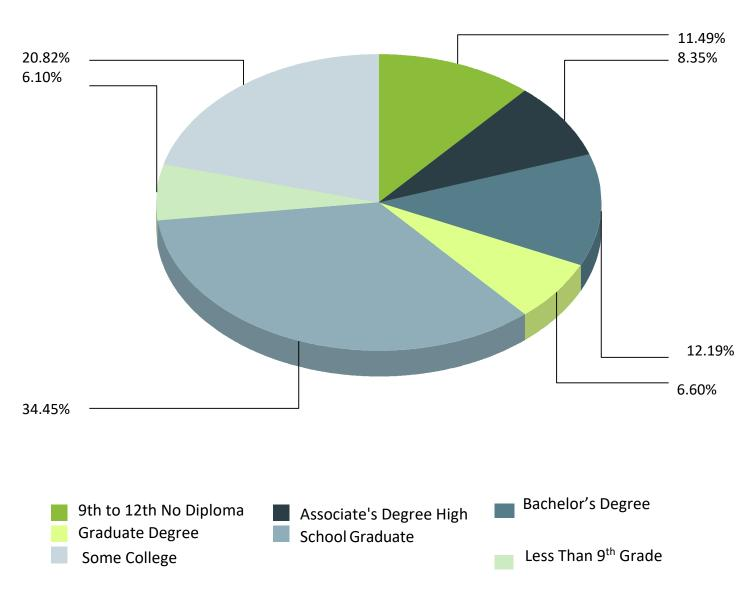
Note: Projections are available by Workforce Investment Area (WIA). The data displayed is selected from the appropriate WIA.

Pee Dee WIOA Region Industry	2016 Estimated Employment	2026 Projected Employment	Change	Percent Change	Annual Percent
Total All Industries	388,985	432,516	43,531	11.19	1.07
Accommodation and Food Services	51,714	62,341	10,627	20.55	1.89
Health Care and Social Assistance	46,495	56,089	9,594	20.63	1.89
Retail Trade	51,244	55,478	4,234	8.26	0.80
Administrative and Support and Waste Management and Remediat	19,621	23,252	3,631	18.51	1.71
Transportation and Warehousing	9,363	12,150	2,787	29.77	2.64
Educational Services	28,261	30,811	2,550	9.02	0.87
Construction	16,130	18,194	2,064	12.80	1.21
Professional, Scientific, and Technical Services	10,882	12,327	1,445	13.28	1.25
Real Estate and Rental and Leasing	6,586	7,812	1,226	18.62	1.72
Arts, Entertainment, and Recreation	7,436	8,284	848	11.40	1.09
Other Services (except Government)	18,190	19,023	833	4.58	0.45
Manufacturing	37,542	38,273	731	1.95	0.19
Finance and Insurance	9,089	9,712	623	6.85	0.67
Wholesale Trade	3,985	4,604	619	15.53	1.45
Management of Companies and Enterprises	2,364	2,709	345	14.59	1.37
Information	3,600	3,745	145	4.03	0.40
Utilities	682	686	4	0.59	0.06
Mining	179	175	-4	-2.23	-0.23
Agriculture, Forestry, Fishing and Hunting	6,471	5,707	-764	-11.81	-1.25

Source: S.C. Department of Employment & Workforce - Industry Projections

Educational Attainment data indicates that approximately 11.49% of persons 25 years of age and older have received less than a high school diploma while 3445% have graduated from high school. Approximately 20.82% have received some college education and 8.35% have received their Associate's Degree. Graduate trends for the region reflect more residents with a Bachelor's Degree (12.19%) than any other higher level post-secondary degree (6.60%).

Educational Attainment (Population 25 Years and Older)



Source: U.S. Census Bureau, American Community Survey - 2013 5-Year Estimates

Barriers

The Pee Dee Region has many residents who face one or more barriers to employment. Different population groups may need more tailored services to address their training and employment needs.

Data shows that 7,519 individuals were released in SC in 2019 and approximately 21.23% of those were in the Pee Dee WIOA Region. In the state, the average age of an inmate was 39 years old, 49% did not have a HS/GED.

EX-Offenders					
Pee Dee WIOA Region	1,596				
State Total	7,519				
% of state total	21.23%				

Source: SC Department of Corrections

At 12%, the Pee Dee Region holds a large percentage of people with disabilities and the highest labor force participation rates (LFPR) for individuals with disabilities at 3.1%. Also, for the 5-17-year-old range, cognitive abilities hold the highest percentages. Mobility (ambulatory difficulty) is the highest percentage for all regions in the 18-64 year- old range.

Disability							
	Pee Dee Total	With a Disability	Percent with a Disability				
Total Civilian Noninstitutionalized Population	1,008,789	119,983	12%				

Source: American Community Survey 2014-2018

Data shows that 188,411 people in the Pee Dee Region have incomes below the poverty level. The Pee Dee region represents 25.1% of SC's population who live in poverty.

	Poverty		
	Pee Dee WIOA Region	SC Total	% of Population
Income in the past 12 months			
below poverty level:	188,411	751,907	25.1%

Source: American Community Survey 2014-2018

Approximately 28% of SC's homeless population are located in the Pee Dee Region. Data also shows that the majority of the 1153 homeless individuals are males. 68% of these individuals are unsheltered and 39% are adults with a substance abuse disorder. This is a very difficult group to reach since they often do not have any means of transportation, communication (ex. Cell phone) or permanent address where they can be reached.

Homeless (January 2019)				
Pee Dee WIOA Region	1,153			
South Carolina	4,172			
% of state's homeless	27.6%			

The data was collected by US Interagency Council of Homelessness

 An analysis of workforce development activities in the region, including available education and training opportunities. This analysis must indicate the strengths and weaknesses of workforce development activities necessary to address the education and skill needs of job seekers, including individuals with barriers to employment, and the employment needs of employers in the region.

Strengths

A strength of the region's workforce development activities is the many collaborations in place to help individuals with barriers to find employment that will lead to a self-sufficient wage.

For example, for ex-offenders, WIOA in Georgetown County has a partnership with the Georgetown Re-Entry Program. SCDEW has a partnership with SC Department of Corrections that allows Workforce Consultants to visit Palmer Pre-Release Center in Florence County, Lee Correctional Institution in Lee County and Evans Correctional Facility in Marlboro County on a monthly basis to provide workforce services to incarcerated individuals prior to re-entry. Such services include assistance with resumes and applications, introduction to WIOA, SCWOS and federal bonding. Exoffenders who have gone through a vigorous training program through the prison system have then been enrolled in WIOA where they have been on a Work Experience and then rolled over into an Onthe-Job Training opportunity. Many of these ex-offenders have been successfully hired and are doing well. DJJ is a partner on the boards' Youth Committees and its members offer expertise and collaboration on serving youth offenders.

In 2016, Northeastern Technical College (NETC) and Evans Correctional Facility applied and were approved for the Second Chance Initiative with the US Department of Education. In December 2019, five (5) inmates graduated with their associate's degrees in business marketing. The Second Chance Initiative allows these schools to offer Pell grants to people incarcerated in state or federal prisons, mostly targeting inmates who are likely to be released within five years. NETC instructors travel to the facility to work with the inmates. NETC encourages these inmates to stay in the community and take local jobs. President Kyle Wagner says that the college has worked with local industries to provide opportunities for the inmates after they are released. Research shows that access to postsecondary education in prison can reduce recidivism by up to 48% which is the rate in which those convicted of a crime returns to prison.

One way that the region is assisting *individuals with disabilities* is through the Disabilities Committees created under the WIOA federal law. These committees are made up of Workforce Development Board Members and other experts in the community such as Vocational Rehab, Disabilities and Special

Needs and other officials. In February 2020, the Disabilities Committee of the Pee Dee Workforce Development Board held a Job & Resource Fair. Twenty employers and vendors and sixty-six individuals attended the Expo. Also, Vocational Rehabilitation is an active, vibrant partner in each local area, providing professional services to this population, to include job readiness training centers, comprehensive evaluation centers, substance abuse treatment centers and staff that serves clients at various itinerant sites such as SC Works, local high schools, and community mental health centers. SC Commission for the Blind offers individualized services for the blind and visually impaired and businesses that hire these individuals throughout the region. The Santee-Lynches Workforce Development Board received a \$53,090 grant from Able SC. One objective of this grant was to create greater job access and opportunities for individuals with disabilities by promoting and advocating for workplace inclusion. These efforts help to facilitate independence for both youth and adult persons with disabilities. It also has an objective of increasing employer knowledge of the facts concerning people with disabilities and combating potential negative attitudes towards those with disabilities. Quarterly training sessions were held for regional employers, SC Works staff and all partner agencies. Local employers commended the training and the information provided and expressed interest in continuing the training sessions on a regular basis. There has been an 8% increase in the number of individuals served with disabilities through the Workforce Innovation and Opportunity Act over the previous year. Moving forward, potentially quarterly or bi-annual training sessions will be facilitated partnering with Able SC to continue the momentum of educating staff and employers to provide better opportunities for individuals with disabilities.

Collaborations have been formed with public agencies such as the Department of Social Services, as well as private, non-profit organizations to help create employability skills boot camps that involve workshops, assessments, mock interviewing and referrals to other partner agencies that may be able to help those who are *low income*. Low income is defined as an annual income less than 200 percent of the federal poverty level. DSS is a viable partner and provides employment and training services to recipients of SNAP and TANF, such as resume assistance, soft skills development, job search assistance and referrals to employers and partner organizations. Project Hope is especially helpful in the Pee Dee WIOA Region as it provides funding for training and employment in the allied health field for low-income individuals, veterans, and youth aging out of foster care.

To assist the *homeless*, agencies have come together to provide housing, basic needs, employability skills training which eventually lead to a job. Partnering together has proven to be a successful means to helping homeless individuals gain employment. In the Pee Dee Workforce Development Area, the Courtney McGinnis Graham Community Shelter and Lighthouse Ministries serve as catalysts to accomplish this collaboration for supportive service needs in Florence County. The possibility of placing technology in the locations where homeless individuals, including homeless veterans, can access SC Works Online Services is being explored.

As noted, data indicates that in the region, approximately 18% of persons 25 years of age and older have received less than a high school diploma while roughly 34% have graduated from high school. Individuals without a HSD/GED are encouraged to enroll in Adult Education. Unfortunately, many individuals with a high school diploma are tested to be *basic skills deficient*, but there are many

opportunities available through Adult Education for upgrading which in many cases is coupled with WIN skills' development. A win-win!

Five technical colleges are located in the Pee Dee WIOA Region (Northeastern, Florence-Darlington, Horry Georgetown, Central Carolina and Williamsburg) and along with the adult educations in each county, we have many institutions available to provide the necessary and required training to address the education and skill needs of job seekers. The Southeastern Institute of Manufacturing & Technology (SiMT), at FDTC, offers current, quality programs to employers in the Advanced Manufacturing sector, a key sector for the region. Its reputation extends beyond the region and state. The Central Carolina Advanced Manufacturing Technology Training Center in Sumter County houses mechatronics labs, robotics, computer sciences training programs. Central Carolina Technical College also has a Health Sciences Center that targets training in the healthcare field, to include licensed practical and registered nurses. Horry Georgetown Technical College has opened two new advanced manufacturing centers to house programs designed to fit the needs of industrial companies such as Mercedes, Boeing, Peddinghause and Conbraco. The new buildings house equipment for machine tool technology, welding and advanced welding, robotics, mechatronics, and other types of programs. The necessary supportive services designed to eliminate barriers to employment are in place and each local area has entered into memorandums of understanding with various partner agencies to facilitate job seeker access to those services. In addition, collaborative agreements are in place between employers and technical college institutions that allows for clinical training opportunities, etc. to be conducted at employer worksites to ensure that the proper training is provided to meet employer demands.

A tremendous strength for economic development in the Pee Dee Region is the opening of Inland Port Dillon in 2018. It is located on I-95 near the North Carolina/South Carolina border and is positioned within the 3,400-acre Carolinas I-95 Mega Industrial Site. The Inland Port offers importers and exporters in the Eastern Carolinas area an exciting new option. Using CSX rail to/from the Dillon market gives cargo owners the ability to control costs with maximum flexibility and minimal inland truck miles. According to a 2019 Economic Impact Study conducted by the Darla Moore School of Business, the SC Ports Authority delivers \$63.4 billion economic impact annually in South Carolina touching 1 in 10 SC jobs. In the Pee Dee, the port's economic impact is \$7.1 billion, touching 25,275 jobs and providing labor income of \$1.4 billion. The placement of the Inland Port in the Pee Dee Region will bring economic growth and opportunities for more strategic alliances.

Also, Business Partner Meetings are held in all three of the local areas which connect employers and workforce agencies, i.e., WIOA, SC Works, Vocational Rehab, technical colleges, DSS, etc. These meetings are designed to enable some of the workforce agencies to provide information to employers on the types of services available to them such as OJTs, Work Experience, internships, apprenticeships and more; as well as provide them a pool of applicants qualified for open positions.

Weaknesses

Although, there are opportunities available in each local area to provide education and training opportunities, address the education and skill needs of job seekers and the employment needs of employers, more conversation is needed on how to replicate some of these programs regionally. The three local areas are aware of this and have started discussing how to "regionalize" some of these programs.

There is a weakness looming for the entire workforce system regarding the resistance of training providers to track and report performance outcomes of its training programs as required by WIOA. Thus far, the US Department of Labor has provided a waiver that allows training providers on the Eligible Training Provider List (ETPL), www.scpath.org, an exemption. Many of the technical colleges in South Carolina have expressed their concern and likelihood not to list their programs on www.scpath.org if a waiver is not provided in the future. This will have a major effect on the availability of occupational skills trainings for WIOA participants. The Pee Dee Region will make it a priority to strengthen its work-based learning opportunities as well as seek additional partnerships with private training providers who are able to meet reporting requirements in the coming year so as to circumvent the detriment of the pending situation.

COVID-19 brought havoc to the State of South Carolina's economy beginning in mid-March 2020. The State's unemployment rate went from a low of 3.2% in March to 12.1% in April 2020. Much of the Pee Dee WIOA Region's workforce was out of work between March 21st and April 25th of 2020, as many businesses were forced to lay off or furlough workers. During the pandemic, a core SC Works partner, the SC Department of Employment and Workforce, paid out nearly \$4 billion in a combination of state and federal unemployment benefits. SC Works Centers in the Pee Dee WIOA Region closed to the public for a period but continued to provide services virtually. Currently, in-person appointments are available, and the virtual menu of services is extensive.

- 3. A description of plans for the development and implementation or expansion of sector initiatives for in-demand industry sectors or occupations for the region. Regions should consider:
- Current in-demand industry sectors and occupations within the region;
- The status of regional collaboration in support of the sector initiatives;
- Current sector-based partnerships within the region;
- Data-driven sector priorities within the region;
- The extent of business involvement in current initiatives; and
- Potential public-private partnerships in the region to support sector strategies.

The healthcare sector has been identified as the primary targeted industry based on the following factors:

- Analysis of the Pee Dee Region data report, which documented significant job growth, occupations that would be attainable by the targeted populations of the agencies, and needs of employers in the region;
- Prevalence of healthcare as a demand industry in all parts of the region. Health care is the only industry with growth in all three local workforce areas. Other industries identified are more prevalent in some areas than others and are very concentrated in singular parts of the region, e.g. Hospitality;
- Initial validation by healthcare representative on Local Boards;
- Technical colleges' validation of the demand for healthcare training in the region; and
- All three local workforce areas' validation of healthcare growth and demand across the region.

Much progress has been made by the Region to develop the Pee Dee Region Healthcare Partnership. The Region, in collaboration with Genz Consulting launched its sector partnership on October 8, 2019, with nearly 40 healthcare leaders at its initial launch meeting. At that time, the group identified four areas of priority, around which action teams were established:

- **1. Develop the Workforce Pipeline.** Several themes emerged throughout the conversation focused on developing the workforce pipeline :
- understand workforce pipeline supply and demand. The team discussed the need to understand workforce demand for critical occupations across the region's health care sector. They also noted the need to understand the supply from education programs to fill the demand. Critical occupations noted include RNs, Med Lab Technologists, Substance use Disorder Counselor and Licensed Addiction Consoler, and clinical staff. Understanding the pipeline supply and demand will allow healthcare providers and educators to build the workforce pipeline collaboratively.
- **b. Develop quality clinical staff.** There is a need to increase quality staff across the region, especially in rural areas. One specific action noted is the need to increase funding for faculty to increase in enrollment in clinical programs. This would result in high- quality clinical staff in hard to staff rural areas.
- **2. Advocacy.** An opportunity to use a joint health care voice to advocate for needed policy changes and regulatory barriers.
- 3. Community Education. The team discussed community education as a gap and opportunity to empower individuals to participate in their own health management. The team identified the need to increase knowledge about the type of care and resources available in order to increase primary care use and decrease ED use.
- 4. Integrate care delivery across the continuum. The team discussed the need to coordinate care across the continuum of providers in the region to ensure patients are receiving the right type of care and services and reduce ED visits. The team identified the first step to inventory what existing workgroups, partnerships, and efforts are underway to integrate delivery.

A second meeting of the full healthcare partnership was held on March 12, 2020, right as the initial COVID-19 cases were reported for the State of South Carolina. Healthcare leaders have been, understandably, preoccupied with addressing the intricacies of this pandemic, however the partnership did convene via video conference on July 23rd, 2020 to discuss how Covid-19 had impacted their organizations. The meeting attendance was much lower than expected, but the call initiated changes to the Action Items. The partnership decided to change the focus to 1) Workforce (this has been discussed at every meeting) and 2) Communication efforts between hospitals to other medical offices relating to policy changes in patient visits, and out-patient procedures. All other previous Action Items were placed on hold. The partnership agreed to seek further information from the Workforce Committee and to email a questionnaire regarding communication chains between organizations. The Workforce Committee is currently developing ideas to present to the full partnership scheduled on October 22, 2020-this meeting will likely be done via video conference. The public partners remain sensitive to partnership needs and have been able to connect with them long enough to discern that, especially during this pandemic, priority actions may change. We look forward to continuing to strategize with them to meet their needs in Program Year 2020 and subsequent years.

Current in-demand industry sectors and occupations that are common across the Pee Dee Region include primarily healthcare, second advanced/diversified manufacturing, with the possibility of exploring the Hospitality Industry.

Collaboration is significant and ongoing between the technical colleges and the local areas. Creating a region-wide partnership will be a goal within the first year of regional planning. In addition, partnerships and collaboration with the hospital system have begun in the Santee-Lynches Local Area and can be expanded at a regional level. Surveys of this type can be replicated across the region and action plans will be developed to ensure that a pipeline of workers is being trained to meet the employers' needs.

An exciting new program in the Waccamaw Local Area that helped lay the groundwork to support sector strategies, was Manufacturing Day in October 2020 in Williamsburg County. This was an effort to promote one of the regions' in-demand industries with a two-fold purpose. First, it was important to change the perception many people have of manufacturing being a "dirty" and "uncomfortable work environment" by showcasing what modern manufacturing REALLY looks like and that this type of career pays a living wage. Second, employers have expressed to IBST members that they have the means to expand and grow but their main concern is workforce; they need workers. Educators of the Williamsburg County School District were brought in to tour local manufacturing businesses so that they could convey to their students the many different and exciting facets of the industry to pique their interest.

In the Santee-Lynches Local Area, Education Summits have been held to bring together Economic Development entities, WIOA, SC Department of Commerce and non-profit organizations to discuss the future workforce. It was noted that now a time to shift the focus inward and really zero in on our

number one asset: our people. This has provided opportunities for the local area to work more strategically and cohesively to develop a regional plan to elevate career and workforce readiness levels within the local area. The Post-Education Summit Steering Team created continues to seek strategies to address employers' short term hiring needs; document, analyze, and publish regular data on local hiring trends, employer skill requirements and labor supply; strengthen education alignment to promote a pipeline of skilled workers; create enthusiasm for local career opportunities & provide roadmap for accessing them and leverage private dollars to bring in more state and federal funds. This partnership, as well as, its efforts to locate and leverage private dollars for workforce projects, will serve as a model for the region in identifying potential public-private partnerships that will support sector strategies.

Finally, there are multiple foundations throughout the region that are either rooted in the healthcare sector and/or are interested in the improvement of life in the region. These entities and others like them may be approached to partner and support sector strategies that are developed. For example, CareFirst Carolina is the supporting foundation of CareSouth Carolina Inc. and is dedicated to providing and improving access to health and support services to those who need them most. It serves Chesterfield, Darlington, Dillon, Lee and Marlboro Counties. Over the past few years, it has worked with local community partners to establish transportation routes in Darlington, Marlboro and Dillon Counties that allow citizens to access community resources and employment opportunities. Also, The Marion County Healthcare Foundation's mission is to aid, support, manage, conduct and provide healthcare services, promote health and wellness and improve the quality of life in Marion County and surrounding communities. In 2020, the Healthcare Foundation granted the Pee Dee Workforce Development Board \$200,000 to renovate space within the newly designated Marion Workforce Development Center and relocate the SC Works Marion Center. The Local Area has met with the architect for the project and expects the new center to open in PY'20.

- 4. A description of regional service strategies that may be established as a result of the regionally coordinated delivery of services, including the use of cooperative service delivery agreements, when appropriate. Regions should consider:
- Existing service delivery strategies that will be expanded, streamlined, or eliminated;
- New service strategies necessary to address regional education and training needs;
- Strategies to address geographic advantages;
- Approaches to improve services to individuals with disabilities, veterans, youth in or aged out
 of the foster care system, offenders, or other hard-to-serve populations;
- Strategies to connect the unemployed with work-based learning opportunities; and
- Strategies to integrate existing regional planning efforts among core partners.

An existing service delivery strategy that has been regionalized is the Integrated Business Services Team (IBST). The Regional Team maximizes the purpose of integrating by reducing duplication, ensuring that employers have a single, coordinated point of contact and ensuring services are delivered efficiently. The Regional Team collaborates to share job openings and employer outreach ideas. For the past several years, the Business Services Teams from each LWDA have worked together to host the Pee Dee Reentry Job Fair. In PY'19, the Job Fair and Expo took place on September 26,

2019, at Central Carolina Technical College Advanced Manufacturing Technology Training Center. The Pee Dee LWDA is scheduled to host the PY'20 Job Fair in Florence, however, due to COVID-19, the event will look differently than in the past. Virtual or drive through platforms will be considered.

Another innovative service strategy that may be expanded within the Region, is a partnership with Success Training Institute (STI) for soft skills training and work experience. During COVID-19, the Pee Dee LWDA piloted a program with STI to provide soft skills training and work experience for 25 young adults. STI's platform can be accessed by students through their mobile devices. This factor alone made it a viable option for students in rural areas like the Pee Dee Region, especially when stay-athome orders were in place and local employers were not hiring but laying off. The platform includes pre and post assessments, individualized learning plans and curriculum around the fourteen elements, to include leadership skills, entrepreneurial skills, workforce preparation and financial literacy. The participants also participated in work experience opportunities in the areas of basic coding and website design. The LWDA Administrators have invited STI to present its program offerings to them in the coming months. COVID-19 resulted in the need for innovative ways to engage youth and adults in training and education activities.

An examination of the Eligible Training Provider List (ETPL) of each local area in the region reflects that the region's education and training needs are similar and that the geographic makeup and size of the region is advantageous to its citizens. WIOA participants are crossing the "borders" on a regular basis as they may travel to a technical college outside of their local area because a college in an adjacent area offers a curriculum that is most appropriate or a schedule that is more conducive to the participant's life schedule and graduation plan. New service strategies may be developed among the regional educational entities as they are introduced to the regional approach promoted by WIOA. As participants have the need to travel throughout the region to their particular training venue, the need for transportation services increases. This need may be a catalyst for a regional transportation strategy as it is communicated to transportation providers that routes are needed that can "transfer" students from one local area's bus route to a route in another county or local area.

Veterans are an extremely important customer to the workforce system and to the region, especially as Shaw Air Force Base is located here, Myrtle Beach Air Force Base closed in the 1990s and Myrtle Beach is a very popular retirement destination. Also, the largest military base in the world, Fort Bragg, is located across the state border in Fayetteville, NC and the Pee Dee Region is adjacent to NC. New strategies may develop as best practices to reaching and serving this population can be shared among veteran specialists. SCDEW's Veteran staff, Veterans Business and Workforce Consultants, are colocated in the SC Works Centers in the Region and are an integral part of business services.

In February 2020, the Pee Dee Region participated in the 2nd Annual Pathways to Possibilities (P2P), a regional collaboration of workforce development partners, businesses, educational institutions and economic developers for middle school students to explore various career pathways through a handson learning approach. P2P is an interactive, hands-on career expo designed to help 8th graders link their passions to a paycheck. Professionals from 19 career pathways (aligned with the national and state department of education) engaged the students with hands-on activities in their various fields.

They also shared what life is like in their jobs and the training and education that is required. In the end, over 800 8th graders from eight counties across the Pee Dee region attended this two-day event. Students spent two hours exploring their careers of interest and engaging with professionals who actually work in those careers.

A strategy to serve young adults in Williamsburg County, Job Readiness Boot Camp, is a best practice that is under consideration for regionalization. The youth developed resumes, worked on interviewing skills, participated in a customer service training and problem-solving activities. The activity culminated in a work experience opportunity for the youth participants. Providing work-based learning opportunities for youth is the best way to teach employability skills, teamwork, and soft skills and regionalization promotes the discovery of strategies that can be replicated. The GED Incentive Program in the Pee Dee Area has resulted in over 600 GED's since 2008. This is another program that can be easily replicated in the region. The software that is central to the success of the program is Aztec Learning Systems and a regional licensing agreement may be explored.

Adult Education is a core WIOA partner. Within the region, Adult Ed is participating in the SC Works Centers at varying levels. The priority of services policy that includes priority to individuals with basic skills deficiency increases the need for increased coordination with Adult Education. In the Waccamaw and Santee Lynches Local Areas, Adult Education provides services on-site three days a week in a center. Each center, its customers and the workforce system would benefit from a replication of this practice. This approach will be touted at partner meetings and as other Adult Educations learn of the benefits of partnering to this degree, more such arrangements may result. In the Pee Dee and Santee-Lynches Local Areas, several WIOA youth contractors have co-located at Adult Education sites and both partners benefit from the arrangement- TABE testing and post-testing is easily accessible and the availability of work experience opportunities and WIOA incentives can motivate students. Also, Vocational Rehabilitation is a core WIOA partner. Like Adult Education's role in the centers, VR provides services in the centers across the region on a varying basis and there are certainly times that the services VR is providing are not conducive to delivery in the center environment. In Waccamaw, a VR representative serves in the center once a week. WIOA provides the stimulus for strategic conversations to take place about sharing resources and most efficiently serving shared customers. Partnerships in one local area may be perfectly replicated in another local area and the customer will be the main benefactor.

Georgetown Jobs Connection is a "one stop jobs program" that combines the assets of the non-profit agencies in the Georgetown community led by Helping Hands, A Father's Place, Goodwill, and the Waccamaw Local Area. This program gives those in poverty (specifically the unemployed and the underemployed) a "hand up" toward achieving independent productive lives. Participants in the program undergo a week-long Boot Camp in which they participate in employability skills development activities. They are WorkKeys/WIN tested and take a Career Interest Inventory that assists in their selection of a career path. Participants are then routed towards the entity that can best assist them with employment attainment, be it WIOA, VR, or other entities that can best meet their needs. This model of public/non-profit partnership can be replicated throughout the region.

- 5. A description of any administrative cost arrangements that currently exist or that will be established within the region, including the pooling of funds for administrative costs, as appropriate. Regions should consider:
- Current or proposed resource leveraging agreements; and
- The establishment of a process to evaluate cost sharing arrangements.

Currently, no administrative cost arrangements exist between the three local areas of the region. However, as a result of the planning process and the Sector Strategy planning, the local areas would consider pooling administrative costs to:

- Hire a consultant to facilitate the development of future Workforce Board Strategic Plan(s) and/or a Regional Plan. A consultant may also be helpful in assisting the region to implement facets of the Regional Plan currently under development.
- Accomplish Workforce Development Board training. The region could split the costs of the consultant, venue costs, and travel expenses of board members.
- Facilitate the achievement of One Stop Certification Standards for all centers in the region.
- Procure IT services or supplies for the SC Works Centers in the region.
- Secure a Public Relations firm to manage the content of its social media platforms

Certainly, once a decision is made to share administrative costs in some manner, a process will be established to evaluate the cost sharing arrangements. Standardized procurement procedures would be used in the selection of consultants, facilitators and/or trainers.

- 6. A description of how transportation, access to childcare or other supportive services are coordinated within the region, as appropriate. Regions should consider:
- How the provision of transportation or other supportive services could be enhanced regionally;
- What organizations currently provide or could provide supportive services; and
- Establishing a process to promote coordination of the delivery of supportive services.

The provision of transportation and other supportive services might be better coordinated and enhanced through a regional agreement with transportation providers (e.g. transportation authorities) and other providers of support services (e.g. department of social service offices, etc.). This option will be investigated. Currently, the Regional Transportation Authorities (RTAs) provide limited coverage, primarily in the larger metropolitan areas or from rural areas to technical colleges, such as Florence-Darlington, Central Carolina and Williamsburg Technical Colleges, USC Sumter and Morris College. Recently, the CareFirst Carolina Foundation has rallied communities in the Pee Dee LWDA to financially support local routes in communities such as Bennettsville, Dillon and Hartsville. These routes are connecting citizens in the rural communities to resources and jobs and these partnerships are proving to be very successful. Waccamaw Local Area is negotiating with RTA to provide transit from a centralized point to a busy industrial park. In the Pee Dee Local Area, a couple of the Adult Educations have cooperative arrangements with RTAs for their students. In addition to free rides to the Adult Education sites, as a result of being enrolled in Adult Education, the students can access the system and travel throughout the metro area. Due to the scarcity of public transportation resources, there are many private transportation companies and some community action agencies providing limited transportation services to their clients. Just as WIOA provides

supportive services and/or training costs to its clients, Department of Social Services (DSS) and Vocational Rehabilitation do, as well. Co-enrollment of participants in multiple programs allows for the sharing of resources as one entity may cover training costs and another federal/state program covers the supportive services costs, or vice versa.

An opportunity that would enhance the provision of transportation services in the region would be arrangements with faith-based organizations to utilize their buses/vans during the week when many sit idle. Churches may be interested in serving their communities in this way. Of course, faith-based organizations could also be approached to provide other supportive services such as meals, access to clothes closets, food closets, etc. Churches are aware of needs in their communities but may not know how to get involved. Marketing plans and materials and MOUs could be shared between the local areas.

The region will investigate the establishment of a process to promote the coordination of the delivery of supportive services. Efforts would most likely have to be initiated locally to gain buy-in and support. Regional meetings would then be coordinated to bring the various agencies together to develop and implement a regional approach to providing such services. A regional process would certainly be assisted by a shared participant management system which would allow core partners and others invested in the lives of the participants to know where there may be gaps of services. The region is active in sharing SCWOS with core partners and securing access for staff.

- 7. A description of how workforce development services are coordinated with economic development services and providers within the region. Regions should consider:
- Current economic development organizations engaged in regional planning; and
- Education and training providers involved with economic development.

Within the Pee Dee Region, there are several examples of workforce development services coordinating with economic development services and providers within the region:

- On July 13, 2016, Sumter Economic Development, The Link, and Team Sumter hosted an Education Summit. Team Sumter is a catchphrase for all of the agencies (Economic Development, Workforce Development, Education, Private Business and Industry, etc.) who have to come together to expand the education and workforce systems in Sumter County. The Link is Sumter and Lee County's Economic Development Entities combined. Going forward, a Post-Education Summit Steering Team has been formed of these same partners with the goal to address employers' short term hiring needs; document, analyze, and publish regular data on local hiring trends, employer skill requirements and labor supply; strengthen education alignment to promote a pipeline of skilled workers; create enthusiasm for local career opportunities & provide roadmap for accessing them and leverage private dollars to bring in more state and federal funds.
- NESA- The Pee Dee and Waccamaw Local Areas are partners with Northeastern Strategic Alliance (NESA), a regional economic development organization that serves a nine-county region in the northeast corner of South Carolina. NESA's primary objective is to significantly enhance the

quality of life for residents of the region by creating additional jobs and capital investment within the existing industry base, recruiting new companies and expanding tourism-related development. NESA is often called upon to partner on various workforce projects, including grant writing, providing LMI and region-specific data regarding workforce, industry and county data.

- Three Councils of Governments (COGs) administer the WIOA programs in the Region- Santee-Lynches, Pee Dee and Waccamaw. COGs are quasi-governmental agencies, created by legislation in 1969, that foster inter-governmental cooperation and innovative partnerships for the communities within the regions they serve. They are a link between county governments, municipalities and residents. In other words, at their core, they are "regional", and their focus is on the economic development of their subsequent service area. Some of the broad activities that they are involved in include Planning, Workforce Development and Economic Development, to include the Community Development Block Grant (CDBG) program and US Department of Economic Development Administration (EDA) programs. It is often that COG staff from different departments are working on aspects of the same project, therefore, coordinating economic development activities and ensuring that all applicable organizations in the community are at the table. One way that Pee Dee and Santee-Lynches Local Areas ensure that economic development organizations have hands-on involvement in workforce efforts is by inviting the county economic development directors to participate on a committee to review Incumbent Worker Funds (IWT) applications. This relationship has served both local areas well over the years and keeps the organizations aware of the Boards' purpose and goal to provide business services that will strengthen the available industry and new industry prospects. Economic Development directors also assist with the promotion and outreach of the IWT program to employers in need of such funding. Also, on each Workforce Development Board, economic development agencies are vital members. These entities are able to add important information to the discussion about the local labor market, needs of current employers and the desires of prospective employers. As the Pee Dee Region's Workforce Boards engage in strategic planning efforts, Economic Development organizations will be invited to participate and offer their expertise.
- Also in the Santee-Lynches Local Area, partnerships have been fostered with economic development partners and chambers of commerce to where information is funneled to these representatives on a regular basis, and they in turn distribute the local area's information and promote our services to their clients and members. This is a great partnership that fosters outreach and educates communities in the region on the workforce services available to them.
- iMPACT is an acronym for "Igniting Marion's Power: Attaining Countywide Transformation." iMPACT is a grass roots economic development effort that Marion County, in the Pee Dee Local Area, has embraced to bring economic prosperity to a county that historically has the highest unemployment figures in the state. It consists of individuals volunteering from across the spectrum of county and regional concerned citizens: SC Works, WDB, colleges, the faith-based community, county elected officials, the mayor and councilpersons. Many of the members of iMPACT have been actively involved in Long Term Recovery Groups formed as a result of

Hurricanes Matthew and Florence. The Leadership Team recently met to resume its focus on future economic development opportunities. Each of the local areas in the region partners with Department of Commerce's Regional Workforce Advisors (RWA) to educate students, parents and industries about career clusters, lucrative career opportunities available to students with associates degrees and certificates from technical colleges. Also, in the Santee-Lynches area, Health and Manufacturing Careers Expo were held for middle and high school students to learn about viable careers in both fields. Advanced Manufacturing/STEM Expos have also been sponsored in the region by RWAs.

- The local technical colleges are excellent partners in Economic Development activities, particularly the Continuing Education divisions, as these divisions are working hand-in-hand with the local industry and are best suited to promptly develop trainings that meet their immediate needs. With the colleges, the local areas may co-sponsor Job Fairs, Student Success Days, meetings and surveys of employers, WIN profiling and testing services, etc. The Southeastern Institute of Manufacturing & Technology (SiMT), at FDTC, offers current, quality programs to employers in the Advanced Manufacturing sector, a key sector for the region and SiMT is a critical partner in economic development activities in the region. In August 2020, Northeastern Technical College and Harbor Freight Tools, Dillon County's largest employer, partnered to bring a new Warehouse Logistics Training Center to Marlboro County. The Center will provide training to 80-120 students annually. Harbor Freight donated inventory, equipment and software to stage a replica of their warehouses. Students will be placed in a realistic work environment and exposed to the processes and flow of materials they will encounter while employed. After completing the program, graduates will possess the skills they need to enter the workforce at Harbor Freight immediately through a paid internship program. The entire region benefits when education partners are directly involved in economic efforts. Apprenticeship Carolina is an Economic Development partner and is very respondent to the region's call to meet with local employers about establishing apprenticeships in their businesses and share about the cost savings benefits offered by the State and through WIOA.
- Often education and training providers, such as the technical colleges, readySC, and SC Works Business Services Consultants are at the table with economic development organizations when they are working to secure a new company to the local area or region or to assist an existing company with an expansion. These providers are able to provide information on the various training programs currently available to meet the needs of the company, as well as, to obtain information from employers in order to develop training curricula/programs that may not exist but will be needed to meet the demands of said employers.

8. A description of the region's plan regarding coordination of local performance negotiations. Each local area will continue to negotiate performance goals with the state and will remain ultimately responsible for ensuring performance meets or exceeds the agreed upon goals.

Each local area will continue to negotiate performance goals with the State and will remain ultimately responsible for ensuring performance meets or exceeds the agreed upon goals. If the State requires that the region coordinates its local performance standards, every effort will be made to comply. Certainly, each of the local areas can learn from one another regarding strategies and efforts to meet or exceed its own local standards and this conversation will take place among the local areas.

Regional Plan Signatures

	_ Workforce [Development Board , Chair		Workforce [Development Board , Chair
Signature		 Date	 Signature		 Date
	_ Workforce [Development Board , Chair		Workforce [Development Board
Signature		– ———— Date	 Signature		 Date
		atory Officials: Development Area		Workforce	Development Area
Name	······································				
· varre		Title	Name	•	Title
		Title Date	Name Signature		Title Date
Signature	Workforce	 Date		Workforce	 Date